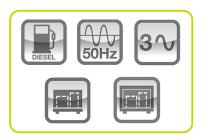


GPW60I/FS5 (ALT. LS)



Power Rating		
Emergency Standby Power ESP	kVA	61.0
Emergency Standby Power ESP	kW	48.8
Prime power PRP	kVA	60.0
Prime power PRP	kW	48.0
Voltage	V	400/230
Frequency	Hz	50
Power factor	cos φ	0.8
Phases		3
Fuel		Diesel



Ratings definition (ISO-8528)

ESP - Emergency Standby Power: It is the maximum power available during a variable electrical power sequence, under the stated operating conditions, for which a generating set is capable of delivering in the event of a utility power outage or under test conditions for up to 200 h of operation per year with the maintenance intervals and procedures being carried out as prescribed by the manufacturers. The permissible average power output over 24 h of operation shall not exceed 70 % of the ESP. PRP - Prime Power:

It is defined as being the maximum power which a generating set is capable of delivering continuously whilst supplying a variable electrical load when operated for an unlimited number of hours per year under the agreed operating conditions with the maintenance intervals and procedures being carried out as prescribed by the manufacturer. The permissible average power output over 24 h of operation shall not exceed 70 % of the prime power.

G2 class load acceptance in accordance with ISO 8528-5:2013 Higher performance classes check upon request.

Gensets are compliant with EC mark which includes the following directives: • 2006/42/CE Machinery safety.

2014/30/UE Electromagnetic compatibility.

• 2014/35/UE electrical equipment designed for use within certain voltage limits

• 2000/14/EC Sound Power level. Noise emissions outdoor equipment. (amended by 2005/88/EC) - If applicable

• 97/68/EC Emissions of gaseous and particulate pollutants. (amended by 2002/88/EC & 2004/26/EC) -If applicable • EN 12100, EN 13857, EN 60204

Company with quality certification ISO 9001



_

_ _ _

_ _ _

Engine specifications		
Engine brand		FPT
Model		F34TEVP01
Operation Speed Nominal	rpm	1500
Engine cooling system		Water
Exhaust emission level		Stage V
Nr. of cylinder and disposition		4 in line
Displacement	CM ³	3400
Aspiration	Туре	Turbocharged aftercooled
Speed governor		Electronic
Gross Engine Power ESP	kWm	55
Gross Engine Power PRP	kWm	55
Fan Power	kWm	1
Fan Air flow	m³/min	82.2
Total Oil capacity	1	9.5
Lube oil consumption PRP (max)	% fuel consumption	0.2
Total Coolant capacity	1	5.1
Fuel		Diesel
Specific Fuel consumption ESP	g/kWh	214
Specific Fuel consumption 75% PRP	g/kWh	171
Starting system		Electric
Electric circuit	V	12



Fotal Oil capacity	1	9.5
ube oil consumption PRP (max)	% fuel consumption	0.2
Fotal Coolant capacity	I	5.1
Fuel		Diesel
Specific Fuel consumption ESP	g/kWh	214
Specific Fuel consumption 75% PRP	g/kWh	171
Starting system		Electric
Electric circuit	V	12

IP protection

Alternator specifications		
Alternator brand		LEROY SOMER
Model		LSA 42.3 L9
Winding	Standard	
Winding Connections	Туре	Series Star
Frequency	Hz	50
Voltage	V	400
Phases		3
Power factor	cos φ	0.8
Stand-by rating 27°C	kVA	66
Continuous Nominal Rating 40°C	kVA	60
Efficiency @ 100% of load	%	90.4
Туре		Brushless
Poles		4
Voltage tolerance	%	0.5
Class		Н



Installation data		
Cooling air	m³/min	92
Exhaust gas flow PRP	m³/min	3.375
Exhaust gas temperature	°C	760
Fuel consumption 75% PRP	l/h	8.22
Fuel consumption 100% PRP	l/h	13.78



23

h	25.43
h	14.60
h	36.50
	h



PFT Plastic Fuel Tank	Туре	8
8PFT Fuel tank capacity	I	209
8PFT Fuel tank location		Internal
MFT Metal Fuel Tank	Туре	S
MFT-S Fuel tank capacity	I	120
MFT-S Fuel tank location		Internal
MFT Metal Fuel Tank	Туре	М
MFT-M Fuel tank capacity	I	300
MFT-M Fuel tank location		Internal



Electrical Data		
Battery Voltage	V	12
Genset Voltage	V	400/230
Frequency	Hz	50
Phases		3
Power Factor	cos φ	0.8
Max current	А	88
Nominal current	A	87
Circuit breaker	А	80



Control panel - Options Available:	
AUTOMATIC CONTROL PANEL	ACP
MODULAR PARALLEL PANEL	MPP
MODULAR PARALLEL PANEL	MPI

ACP - AUTOMATIC CONTROL PANEL

- Auto Mains Failure (AMF) function
- · Gen-set controller for single genset operating in standby or prime power modes
- Full gen-set monitoring and protection
- Detailed event and performance log with time and date
- Wide range of remote control modules available as option
- Wide range of I/O expansion modules available as option

Power supply by terminal bus bar

MPP - MODULAR PARALLEL PANEL

- Modular parallel panel allows the genset to work in parallel (up to 32 gen-sets)
- Easy switching between parallel to mains or multiple genset applications
- Full gen-set monitoring and protection
- Detailed event and performance log with time and date
- Wide range of communication and connection capabilities available

Power supply by terminal bus bar

CONTROL PANEL - Optional Equipment:

External terminal board	ETB
Differential Protection	ADI

SOCKETS PANEL - Optional Equipment:

- · Sockets panel positioned on the frontal side, separated from control panel cabinets
- · High flexibility of sockets kit scope of supply
- Easy and fast power cables connection
- Sockets kit to be define during the order



(I

i (A)





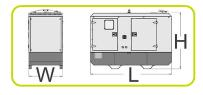


CANOPY VERSION

- · Weatherproof Enclosure made of galvanized sheet metal allows to protect genset from corrosion and aggressive condition
- Soundproofed enclosure tanks to high quality soundproof material and residential silencer, allows to have low noise emission level
- · Big large lateral doors allows an easy service and maintenance operation
- · Doors equipped with key lockable handles
- · Baseframe made of welded steel profile Anti-vibration mountings properly sized
- ٠
- Screwed support legsHole for handling by crane
- ٠
- Moving and rotating parts protection against accidental contact Grounding point to connect all metal parts to ground ٠
- · Robust Lifting bridge, with single lifting point positioned on the roof

Dimensional data Canopy Version

Length	(L) mm	2400
Width	(W) mm	1040
Height	(H) mm	1745



Noise Level Canopy Version

Guaranteed noise level (LWA)	dB(A)	93
Noise pressure level @ 1 m	dB(A)	76
Noise pressure level @ 7 m	dB(A)	64



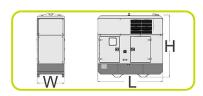


CANOPY EXTRA SILENT VERSION

- Extra silent Enclosure with low noise emission, suitable for installation near city centre and in any place where severe noise emission restriction are present
- Extra Silent Enclosure guarantee very low noise emission thanks to an additional soundproofing modules, high quality soundproof material and residential silencer installed inside the enclosure
- Weatherproof Enclosure made of galvanized sheet metal allows to protect genset from corrosion and aggressive condition
- · Big large lateral doors allows an easy service and maintenance operation
- Doors equipped with key lockable handles
- Baseframe made of welded steel profileAnti-vibration mountings properly sized
- Screwed support legs
- Hole in the baseframe for handling by crane
- Moving and rotating parts protection against accidental contact
- Grounding point to connect all metal parts to ground
- · Robust Lifting bridge, with single lifting point positioned on the roof

Dimensional data Canopy (Extra Silent Enclosure)

Length	(L) mm	2400
Width	(W) mm	1040
Height	(H) mm	2335



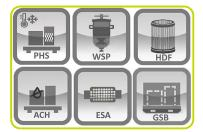
Weight	Kg	1395

Noise Level Canopy (Extra Silent Enclosure)

Guaranteed noise level (LWA)	dB(A)	89
Noise pressure level @ 1 m	dB(A)	71
Noise pressure level @ 7 m	dB(A)	60



OPTIONAL FEATURES	
To be ordered with equipment (when necessary)	:
Pre-Heating System	PHS
Air Shut-Off Valve	ASV
Heavy-Duty Air Filter	HDF
Water Separator Filter	WSP
Exhaust Spark Arrestor	ESA
Alternator Winding Total Protection	WTP
Alternator anti-condensation heater	ACH
Galvanized skid base with fork lift point	GSB



The information is aligned with the Data file at the time of download. Printed on 17/08/2023 (ID 14574)



