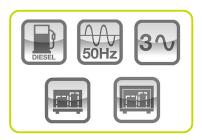


GPW35Y/FS5 (ALT.LS)



9.1
1.3
6.0
8.8
230
50
0.8
3
sel



Ratings definition (ISO-8528)

ESP - Emergency Standby Power: It is the maximum power available during a variable electrical power sequence, under the stated operating conditions, for which a generating set is capable of delivering in the event of a utility power outage or under test conditions for up to 200 h of operation per year with the maintenance intervals and procedures being carried out as prescribed by the manufacturers. The permissible average power output over 24 h of operation shall not exceed 70 % of the ESP. PRP - Prime Power:

It is defined as being the maximum power which a generating set is capable of delivering continuously whilst supplying a variable electrical load when operated for an unlimited number of hours per year under the agreed operating conditions with the maintenance intervals and procedures being carried out as prescribed by the manufacturer. The permissible average power output over 24 h of operation shall not exceed 70 % of the prime power.

G2 class load acceptance in accordance with ISO 8528-5:2013 Higher performance classes check upon request.

Gensets are compliant with EC mark which includes the following directives: • 2006/42/CE Machinery safety.

2014/30/UE Electromagnetic compatibility.

• 2014/35/UE electrical equipment designed for use within certain voltage limits

• 2000/14/EC Sound Power level. Noise emissions outdoor equipment. (amended by 2005/88/EC) - If applicable

• 97/68/EC Emissions of gaseous and particulate pollutants. (amended by 2002/88/EC & 2004/26/EC) -If applicable • EN 12100, EN 13857, EN 60204

Company with quality certification ISO 9001



_

_ _ _

_ _ _

Engine specifications		
Engine brand		Yanmar
Model		4TNV98C- IPGE
Operation Speed Nominal	rpm	1500
Engine cooling system		Water
Exhaust emission level		Stage V
Nr. of cylinder and disposition		4 in line
Displacement	CM ³	3319
Aspiration	Туре	Natural
Speed governor		Electronic
Gross Engine Power ESP	kWm	35.7
Gross Engine Power PRP	kWm	32.6
Fan Power	kWm	0.5
Fan Air flow	m³/min	30
Total Oil capacity	I	10.5
Total Coolant capacity	I	4.5
Fuel		Diesel
Specific Fuel consumption 75% PRP	g/kWh	214
Starting system		Electric
Electric circuit	V	12



Alternator specifications		
Alternator brand		LEROY SOMER
Model		LSA 42.3 S5
Winding Connections	Туре	Series Star
Frequency	Hz	50
Voltage	V	400
Phases		3
Power factor	cos φ	0.8
Stand-by rating 27°C	kVA	45
Continuous Nominal Rating 40°C	kVA	40
Efficiency @ 100% of load	%	89.6
Туре		Brushless
Poles		4
Voltage tolerance	%	0.5
Class		Н



Installation data		
Cooling air	m³/min	38
Exhaust gas flow PRP	m³/min	5.2
Exhaust gas temperature	°C	500
Fuel consumption 75% PRP	l/h	6.20
Fuel consumption 100% PRP	l/h	8.70



23

IP protection

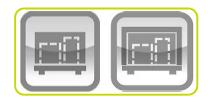
Eucl	Topl	-	0	ptions	Avai	labler
ruei	lair	- 1	U	puons	Avai	lable.

MFT-M EXTRA Weight

To be ordered with equipment (when necessary)		
AUTONOMY		
8PFT Running time 75% PRP	h	12.90
MFT-XS Running time 75% PRP	h	10.48
MFT-S Running time 75% PRP	h	19.35
MFT-M Running time 75% PRP	h	39.52



PFT Plastic Fuel Tank	Туре	8
8PFT Fuel tank capacity	I	80
8PFT Fuel tank location		Internal
MFT Metal Fuel Tank	Туре	XS
MFT-XS Fuel tank capacity	I	65
MFT-XS Fuel tank location		Internal



	•		
MFT	Metal Fuel Tank	Туре	S
	MFT-S Fuel tank capacity	I	120
	MFT-S Fuel tank location		With sub-base
	MFT-S EXTRA Height	mm	193
	MFT-S EXTRA Weight	Kg	145
MFT	Metal Fuel Tank	Туре	М
	MFT-M Fuel tank capacity	l	245
	MFT-M Fuel tank location		With sub-base
	MFT-M EXTRA Height	mm	193

Kg

172

senti -	
1 1 1	

Electrical Data		
Battery Voltage	V	12
Genset Voltage	V	400/230
Frequency	Hz	50
Phases		3
Power Factor	cos φ	0.8
Max current	А	57
Nominal current	А	52
Circuit breaker	A	50

	+	M	
--	---	---	--

-

Control panel - Options Available:	
AUTOMATIC CONTROL PANEL	ACP
MODULAR PARALLEL PANEL	MPP
MODULAR PARALLEL PANEL	MPI

ACP - AUTOMATIC CONTROL PANEL

- Auto Mains Failure (AMF) function
- · Gen-set controller for single genset operating in standby or prime power modes
- Full gen-set monitoring and protection
- Detailed event and performance log with time and date
- Wide range of remote control modules available as option
- Wide range of I/O expansion modules available as option

Power supply by terminal bus bar

MPP - MODULAR PARALLEL PANEL

- Modular parallel panel allows the genset to work in parallel (up to 32 gen-sets)
- Easy switching between parallel to mains or multiple genset applications
- Full gen-set monitoring and protection
- Detailed event and performance log with time and date
- · Wide range of communication and connection capabilities available

Power supply by terminal bus bar

CONTROL PANEL - Optional Equipment:

External terminal board	ETB
Differential Protection	ADI

SOCKETS PANEL - Optional Equipment:

- Sockets panel positioned on the frontal side, separated from control panel cabinets
- High flexibility of sockets kit scope of supply
- Easy and fast power cables connection
- Sockets kit to be define during the order











CANOPY VERSION

- Weatherproof Enclosure made of galvanized sheet metal allows to protect genset from corrosion and aggressive condition
- Soundproofed enclosure tanks to high quality soundproof material and residential silencer, allows to have low noise emission level
- Big large lateral doors allows an easy service and maintenance operation
- Doors equipped with key lockable handles
- Baseframe made of welded steel profile
- Anti-vibration mountings properly sized
- Screwed support legs
- Hole for handling by crane
- Moving and rotating parts protection against accidental contact
- Grounding point to connect all metal parts to ground
- · Robust Lifting bridge, with single lifting point positioned on the roof



Dimensional data Canopy Version

Length	(L) mm	2200
Width	(W) mm	1020
Height	(H) mm	1423

Weight	Kg	883

Noise Level Canopy Version

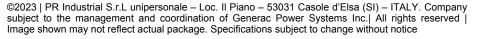
Guaranteed noise level (LWA)	dB(A)	90
Noise pressure level @ 1 m	dB(A)	73
Noise pressure level @ 7 m	dB(A)	61



OPTIONAL FEATURES	
To be ordered with equipment (when necessary)	:
Pre-Heating System	PHS
Air Shut-Off Valve	ASV
Heavy-Duty Air Filter	HDF
Water Separator Filter	WSP
Exhaust Spark Arrestor	ESA
Alternator Winding Total Protection	WTP
Alternator anti-condensation heater	ACH
Galvanized skid base with fork lift point	GSB



The information is aligned with the Data file at the time of download. Printed on 17/08/2023 (ID 14586)





.